
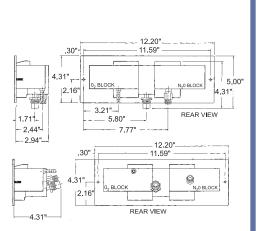
Cabinet Mount MXR-1 Flowmeter Systems

PORTER





2450WF **MXR-1 Flushmount**

Flowmeter

(Bottom Connected)

2455WF **MXR-1 Flushmount**

Flowmeter

(Back Connected)

2465WF **MXR-1 Flushmount Flowmeter**

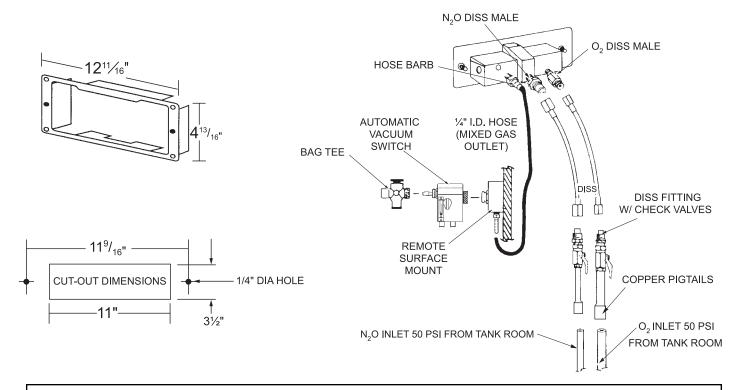
(Universal connection)(back)

One model with connections that are easily switched in the field from back to bottom

2470WF same as above (bottom)

- Packages above include flowmeter with bag tee, Porter scavenger breathing circuit, vacuum switch and complete flexible installation kit.
- Flexible installation is the more prevalent type. Hard copper installation and bezel mounting bracket are required when flowmeter is mounted in a wall. When hard copper installation kit is required, please specify by ordering 2450WH.

Flexible Installation



 All components are DISS (Diameter Index Safety System) and interchangeable to accommodate the maximum number of installation requirements.